

Engineering enrolments survey

- An annual EPC membership service
 - Providing an early temperature check of the health of HE engineering
 - Giving us a glimpse at member new enrolment trends for 2021/22
 - Enabling members to contextualize their relative experience
- Our survey is the only place you can gain this insight
 - 2021/22 enrolment data at undergraduate and postgraduate level is not collected or published by HESA for many, many months.
 - 2021/22 undergraduate admissions data is available imminently from UCAS but is only part of the picture.





About this year's collection

- ✓ Return to full survey following an abridged collection in 2000
- ✓ Thanks to information provided by you, our members
 - ✓ Approx. half of our member universities submitted a survey (40) +2
 - ✓ Fluid engagement, we welcome brand new participants this year
 - ✓ All participating universities made a single submission
- ✓ Coverage consistent with pre pandemic
 - ✓ Consistent number of students (c30K)
 - ✓ Covering all countries and regions of the UK
 - ✓ Slightly non-Russell Group heavy (just <1 in 2 enrolments were RG)
 - ✓ Coverage of more discrete disciplines than ever (197 + 2% on 2010)



About this year's collection

- It's a survey, not a data collection
 - Not designed for longitudinal analysis
 - Not everyone collects the same data
 - EU has been harder than ever to pin down (domicile v fee status)
- Sector pressures continue to impact the survey
 - Regular returners declining due to workload
 - Some reported the detail too burdensome to report
 - Some pockets of missing data (EU sex, mode of study)
- Not enough data on Naval architecture to report
 - Combined with Other Engineering and Other Technology this year



Headlines

Overall, volumes and first-degree distributions holding at prepandemic levels. Postgraduates up.

IT growing, is this the AI phenomenon? Electronic in decline, but not in other UG. Lifelong learning leader?

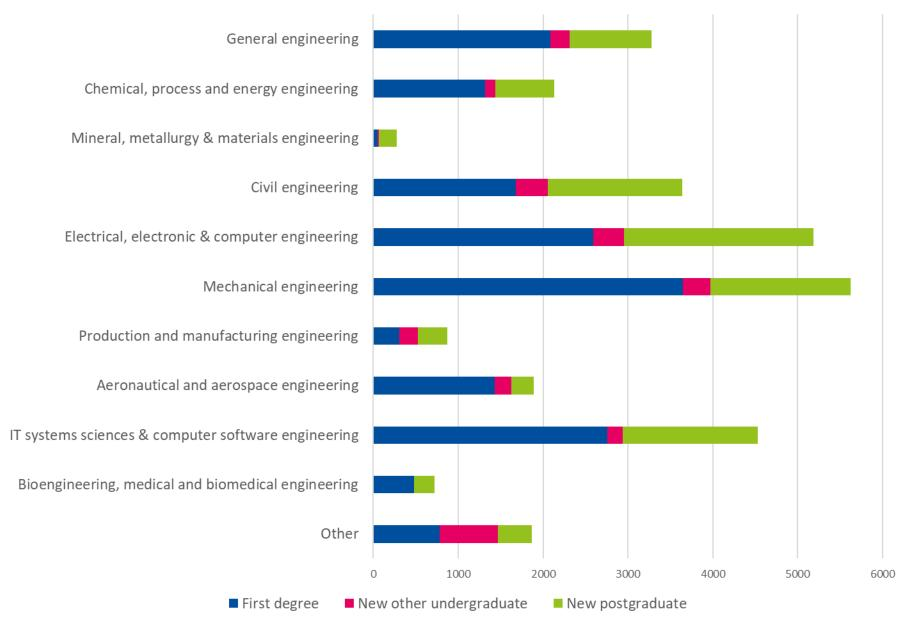
Strong home enrolments. Stable non-EU (esp. PG). EU plummet. Overall international decline because – or despite – of EU change.

Russell Group over-represented in postgrad: Strong internationally. Non-Russell Group dominate undergrad: Strong home market.

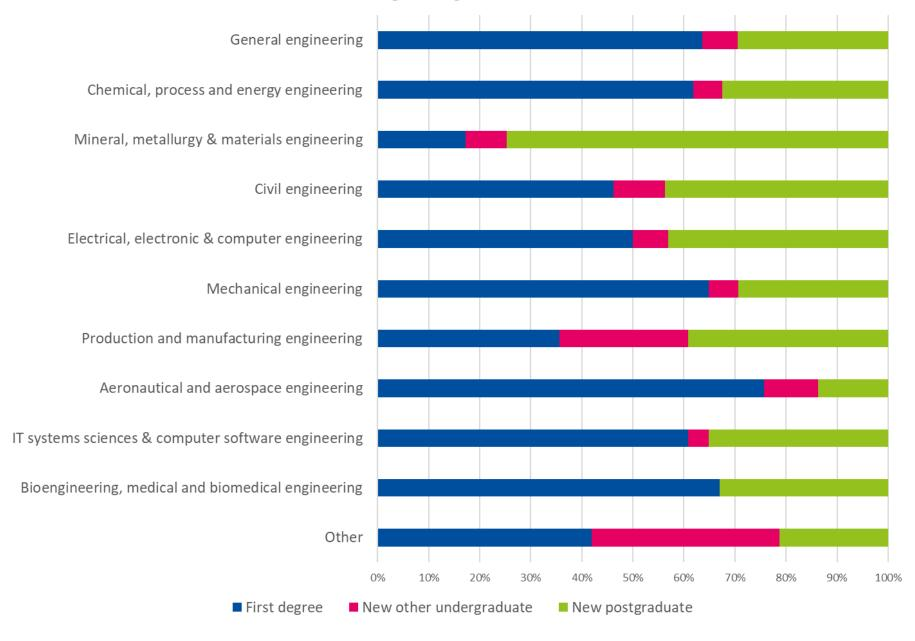
Other UG down 20%. Contracting market by uni type. Stifled innovation sub degree? Uncertainty pending Augar conclusions?



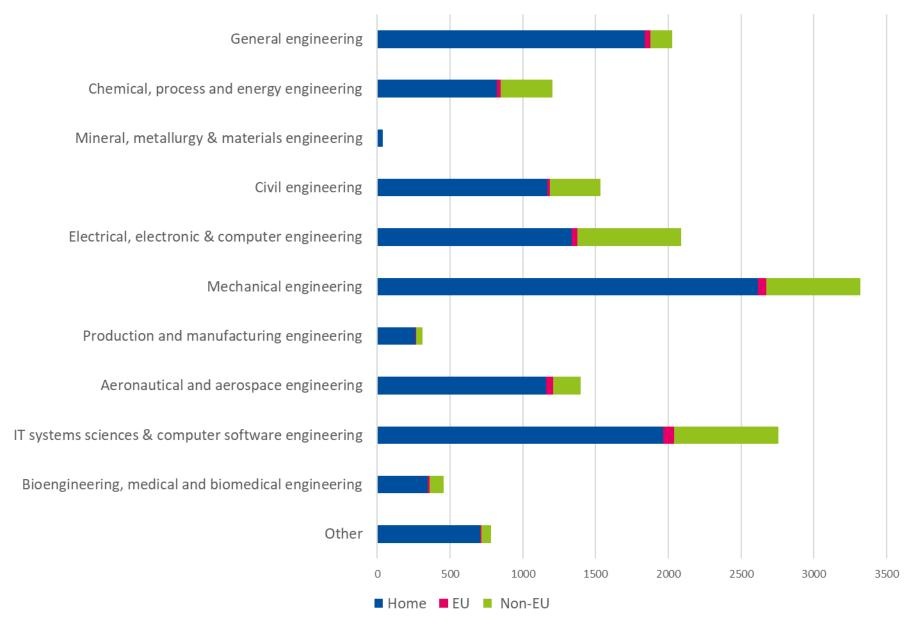




Engineering enrolments 2021/22



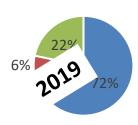
Engineering enrolments 2021/22, First Degree





An early sign to the new direction?

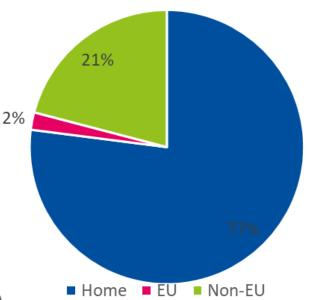
- First degree distributions at discipline level strikingly similar to those pre-pandemic (2019) overall:
 - Mechanical engineering remains the sector leader for UG enrolments
 - Electronic engineering has dropped back a little (was strong in 2019)
 - Fewer enrolments reported in Mineral
 - Mechanical has pulled away from the pack
 - With IT hot on its tail showing expansion
- Caveats (why I don't normally show this):
 - Not necessarily comparing like with like as participating unis flux

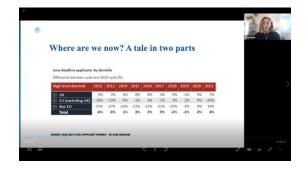




An early sign to the new direction?

- But EU distinctly absent by comparison in 2021
 - Home market strong
 - Non-EU market stable (see below)
 - Home 77% / Overseas 23% in 2021
 - In our 2019 survey this was 72% / 28% respectively (above)
- Caveats (why I don't normally show this):
 - Data collection differences across member unis
 - Change in EU status (fees) and impacts on data collection(may now be reported in overseas where previously home or EU)



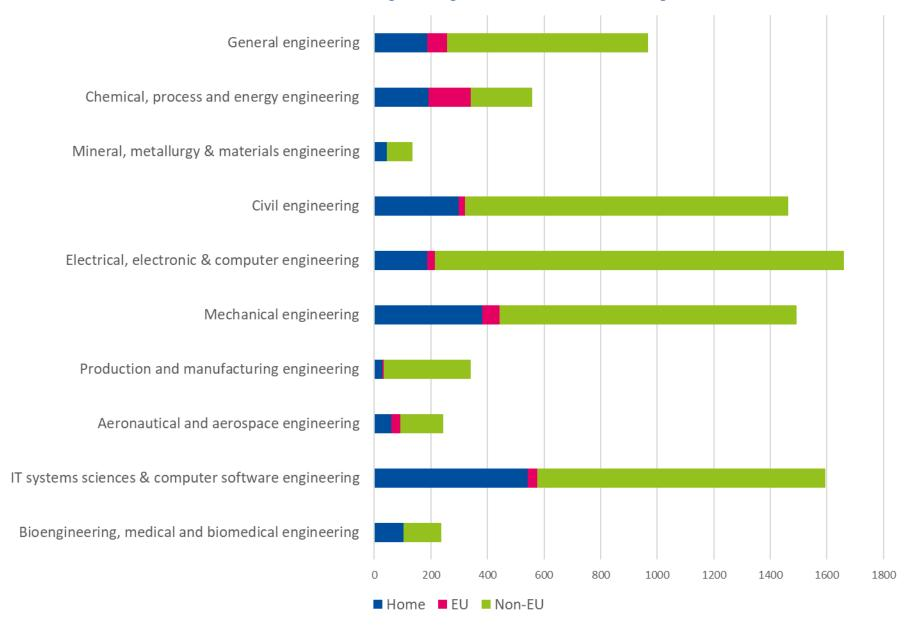


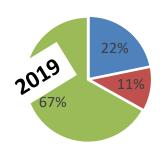


Home up, squeeze on EU

- Earlier in our Forum we heard from international experts:
 - EU undergraduate market down (43%) at 30th June (UCAS)
 - Home market up (7%)
 - Overseas market up 2x (14%)
- But our survey shows a decline in international engineering first degree enrolments
- Where is the commensurate international growth in undergraduate Engineering?
 - Engineering hugely reliant on overseas enrolments.
 - Have we already saturated the global market?

Engineering enrolments 2021/22, Postgraduate



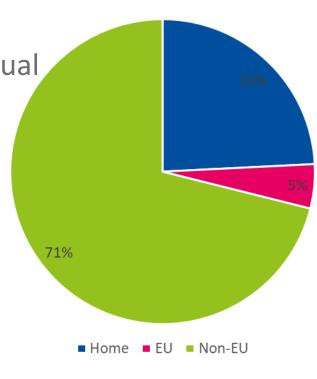




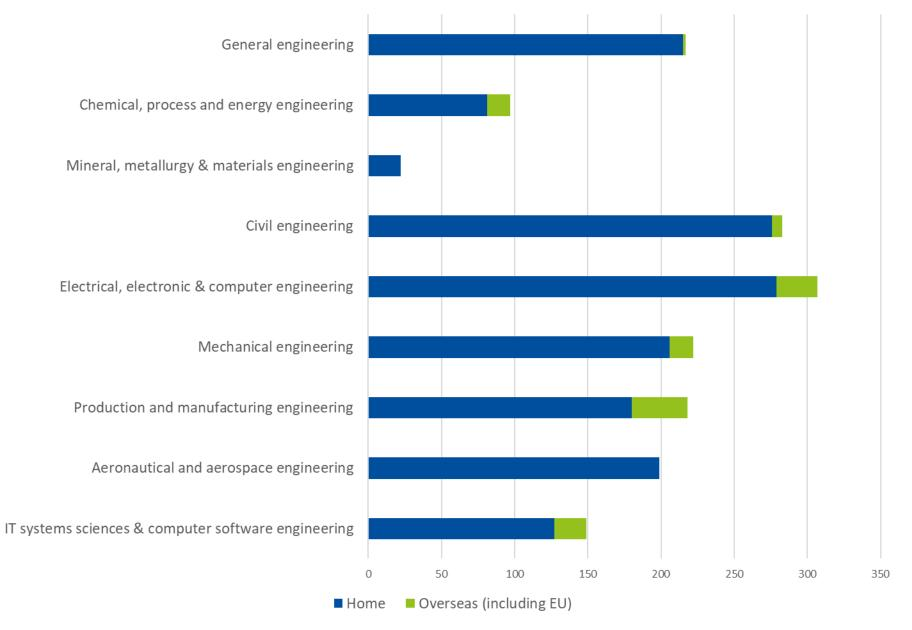
Postgraduate enrolments

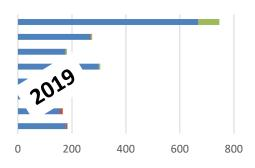
A larger proportion of our sample than usual

- No longer dominated by Electrical
- New = 4 dominating disciplines
 - Electrical, Civil (as expected)
 - IT, Mechanical (growth areas in our sample)
- Almost ¾ postgraduates in our sample were non-EU in 2021
 - a higher proportion than in 2019
- Home market share also increased
- Please note caveats



Engineering enrolments 2021/22, Other undergraduate





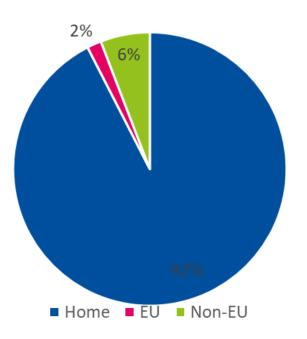


Other undergrad enrolments

- Only small change in overseas
 - Almost exclusively home students
- But much lower numbers in our survey overall
 - 20% decline in returned enrolments
 - Such small EU numbers that supressed above
 - Has pandemic supressed creativity?

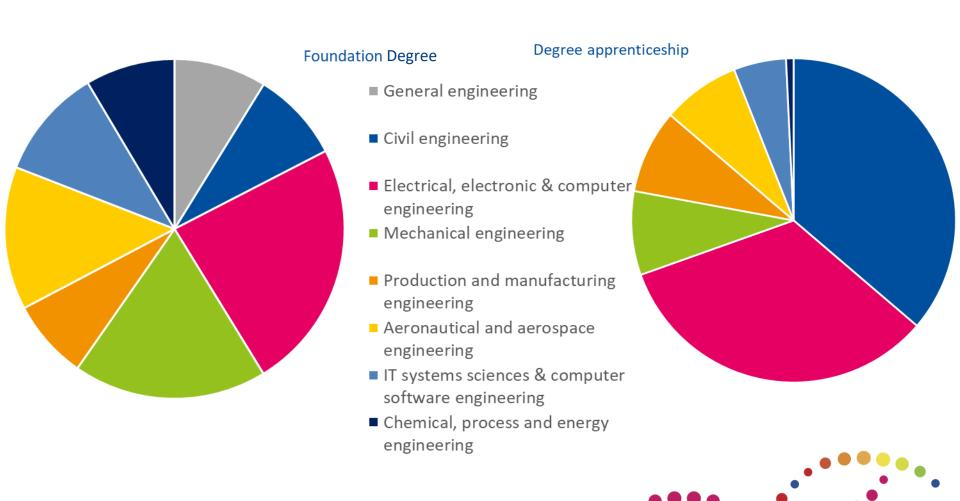


- Electrical engineering seems to be a growth area
- Please note caveats





The voice of engineering academics

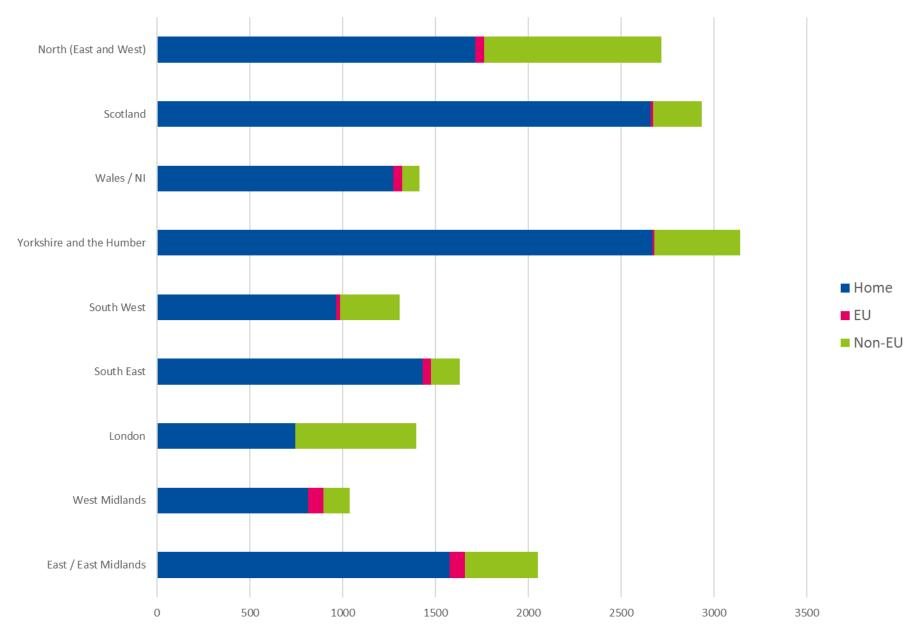




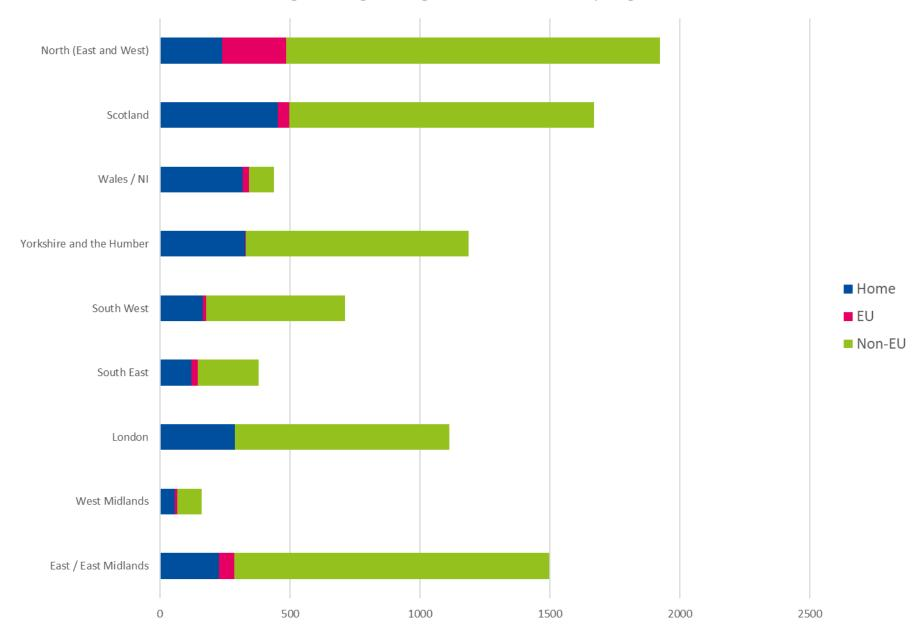
Other undergraduate enrolments

- Proportion of Electrical has increased
 - Approx. 1/3 of Degree Apprenticeships
 - Approx. 1/4 of Foundation
- Chemical features for the first time
- Approx. 60% of Foundation courses were in pre-92 universities (was more than 4 in 5 in 2019)
- Just over half of Degree Apprenticeships were in post-92s (was more than 4 in 5 in 2019
- 91% of DAs and 98% of Foundation in English universities (an increase on 2019)
- No evidence of Degree Apprenticeships at PG level

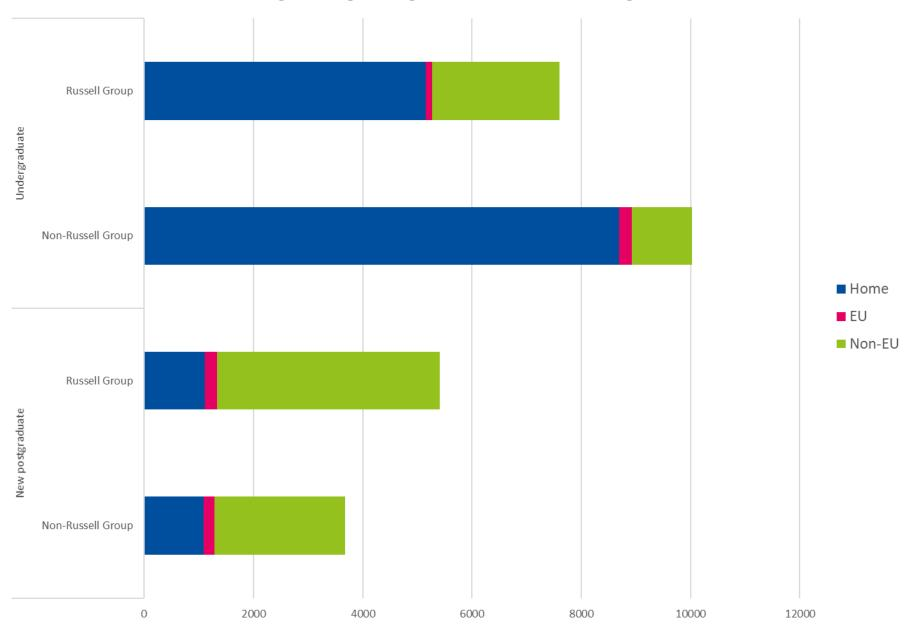
Regional engineering enrolments 2021/22 undergrad



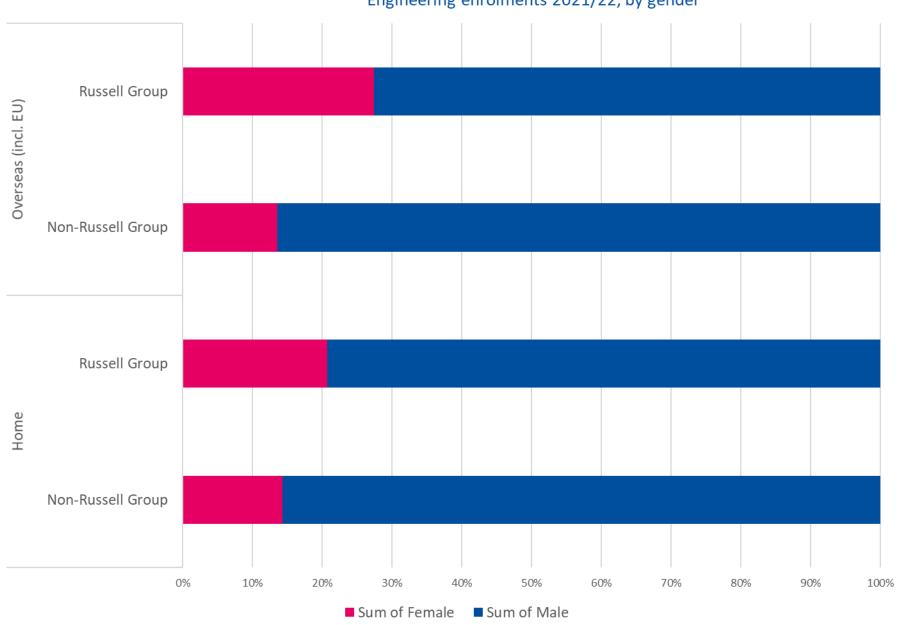
Regional engineering enrolments 2021/22 postgrad



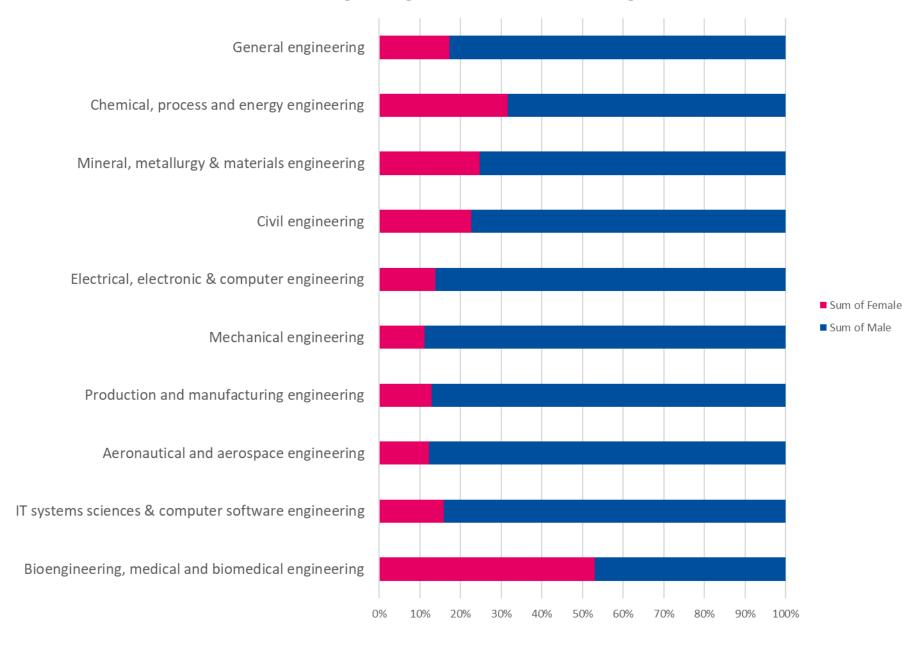
Regional engineering enrolments 2021/22 undergrad



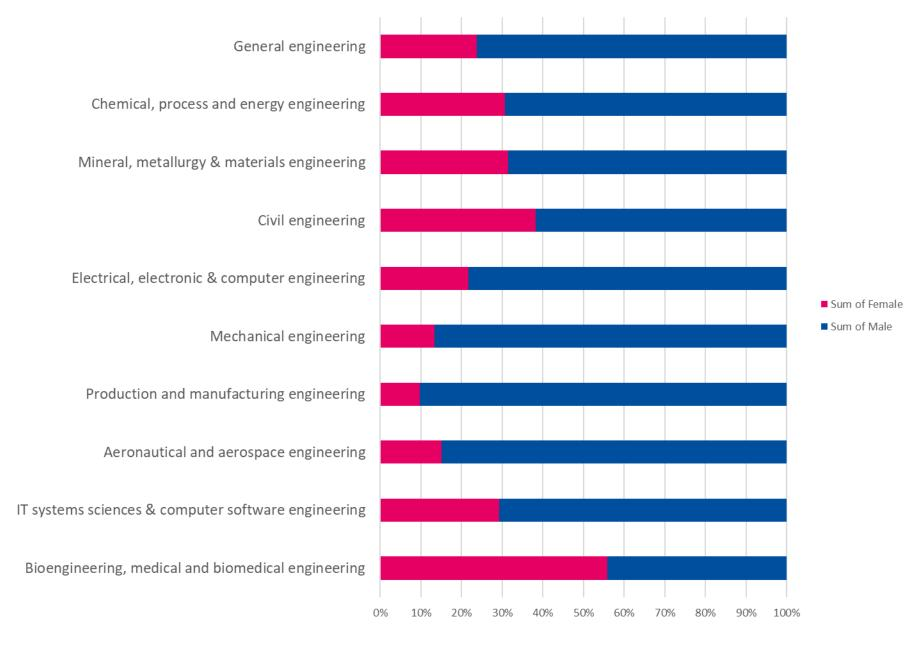




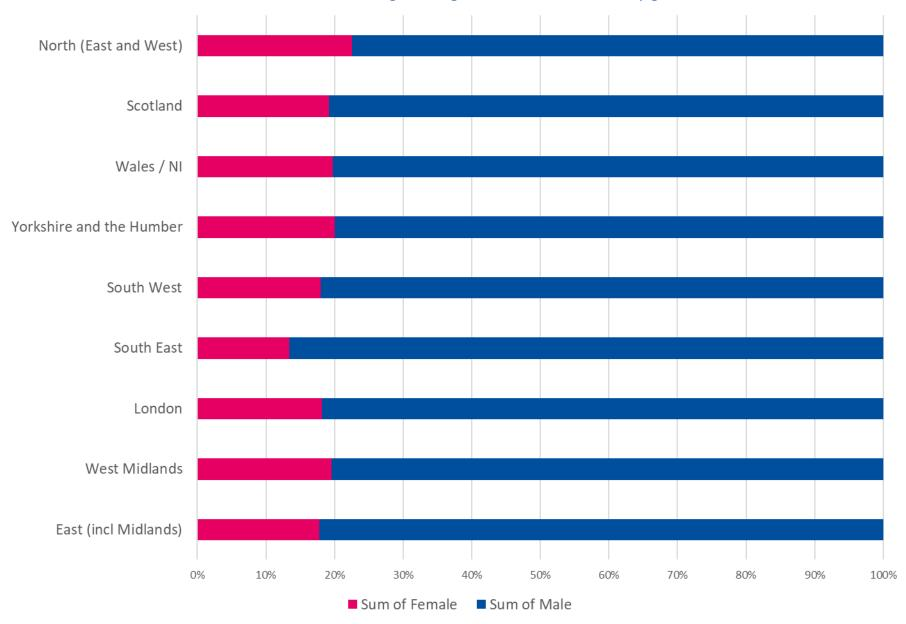
Women engineering enrolments 2021/22, undergrad

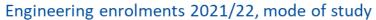


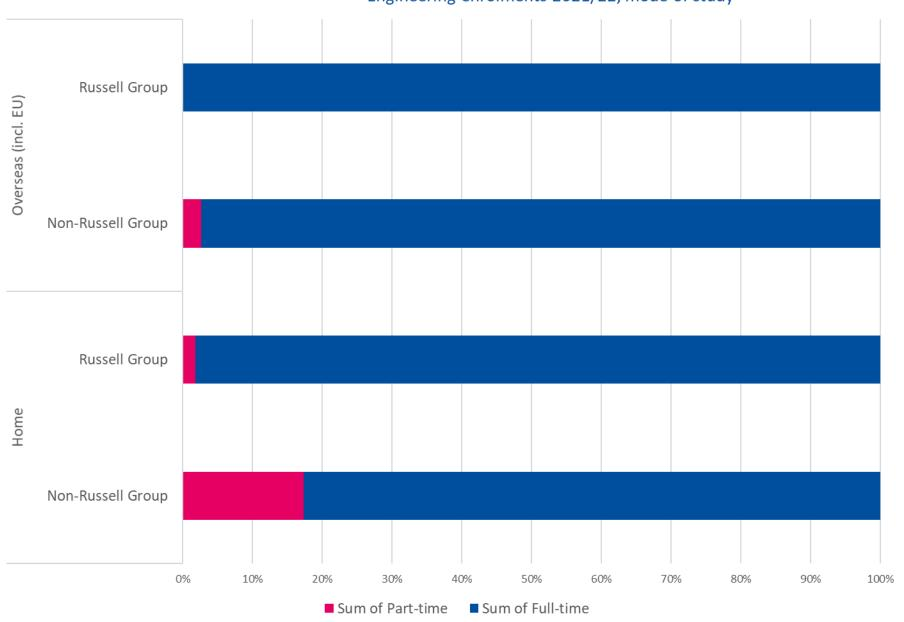
Women engineering enrolments 2021/22, postgrad



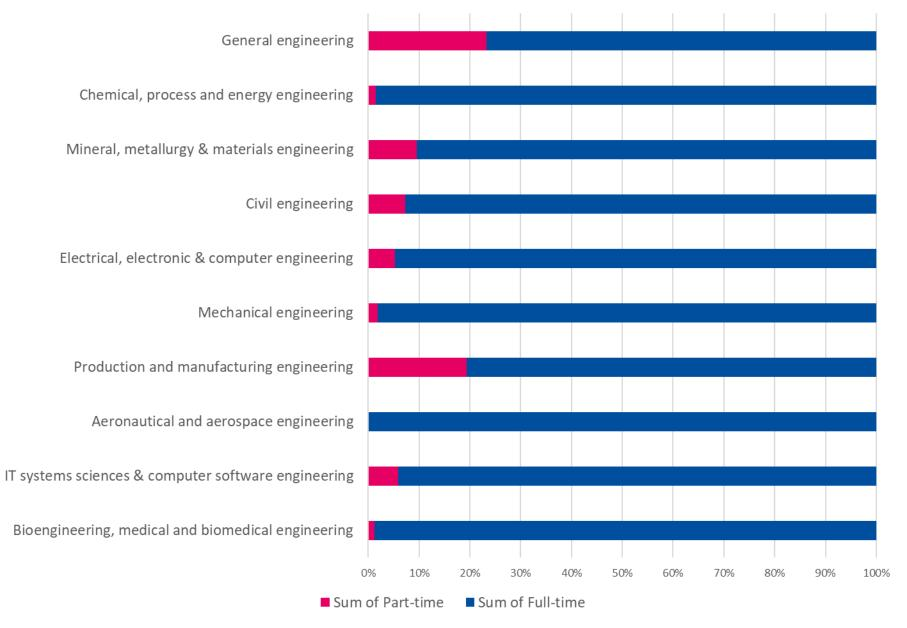




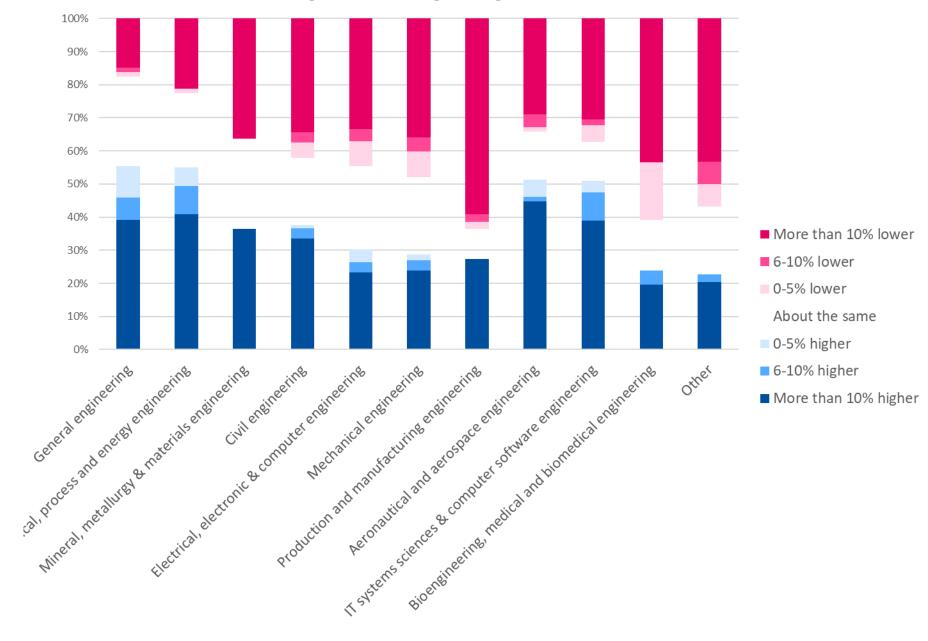




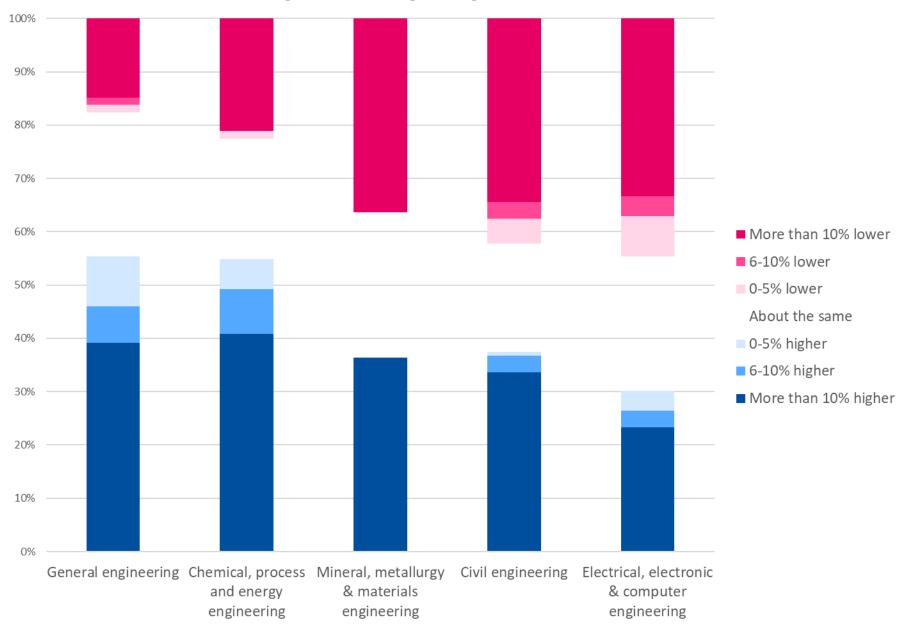




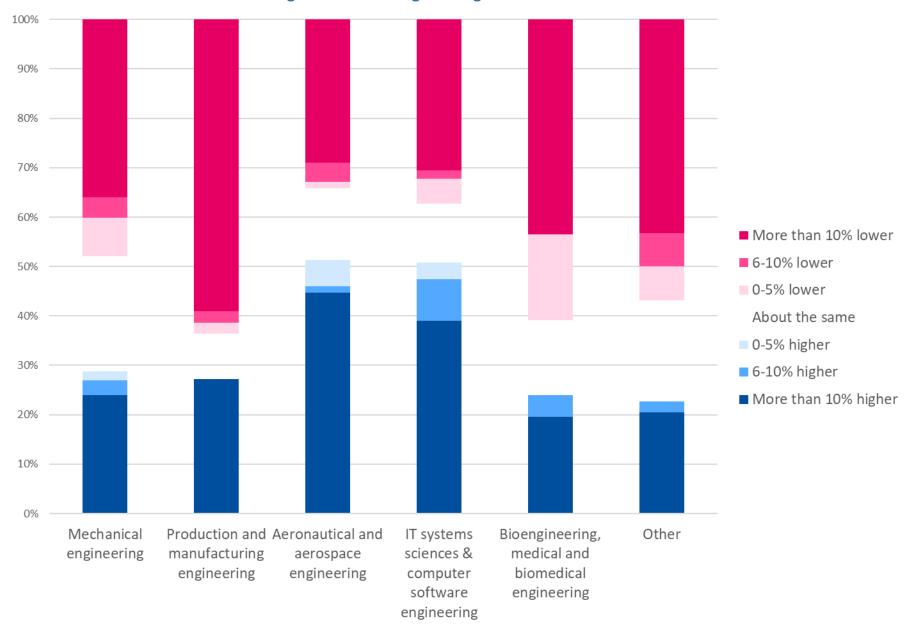
Higher or lower engineering enrolments 2021-22



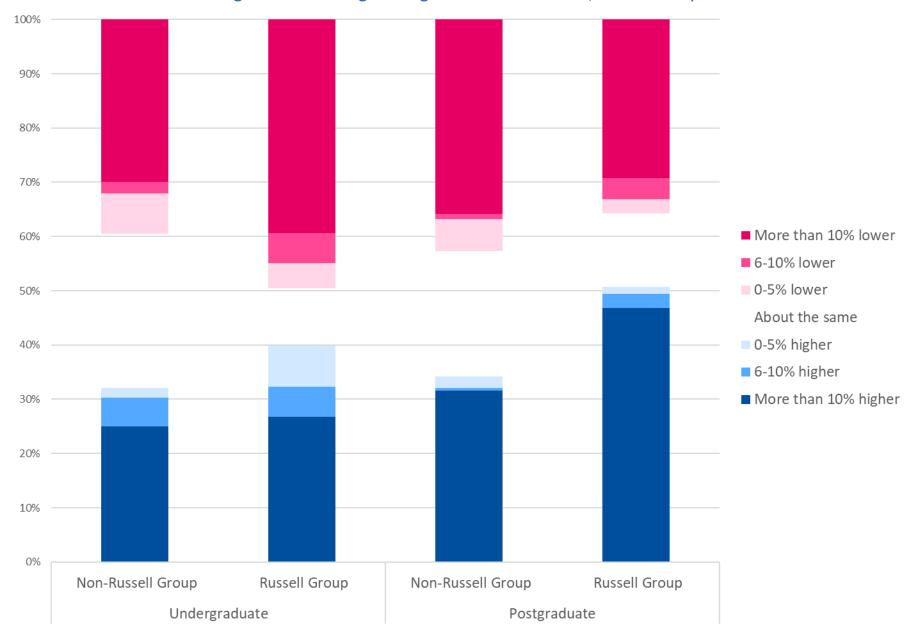
Higher or lower engineering enrolments 2021-22



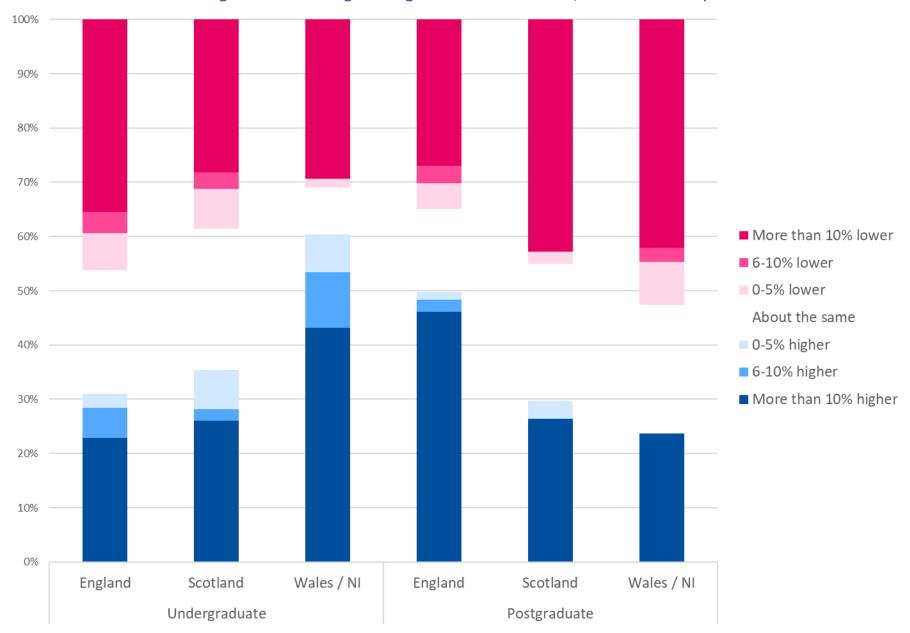
Higher or lower engineering enrolments 2021-22



Higher or lower engineering enrolments 2021-22, Russell Group



Higher or lower engineering enrolments 2021-22, Provider Country





Summary

Overall, volumes and first-degree distributions holding at prepandemic levels. Postgraduates up.

IT growing, is this the AI phenomenon? Electronic in decline, but not in other UG. Lifelong learning leader?

Strong home enrolments. Stable non-EU (esp. PG). EU plummet. Overall international decline because – or despite – of EU change.

Russell Group over-represented in postgrad: Strong internationally. Non-Russell Group dominate undergrad: Strong home market.

Other UG down 20%. Contracting market by uni type. Stifled innovation sub degree? Uncertainty pending Augar conclusions?





Closing reflections

- EPC survey offers early warning signals, not the definitive word
- Recruitment / selection is made in context
 - National pressures (Covid, CAGs)
 - Institutional strategies and targets
- The results will also be launched online shortly
- Questions and feedback welcome
 - Via LinkedIn or Twitter
 - s.fowler@epc.ac.uk
 - Is the survey's value to you greater than its burden?
- Thank you





Overall distributions

- Mechanical engineering reported the most enrolments
- Then, in order of new enrolment volumes (+3000):
 - Electrical, electronic and computer engineering
 - IT system sciences and computer software engineering
 - Civil engineering
 - General engineering
- Distribution echoed at UG, at PG, same top 5 but Mechanical and electrical switch for the lead
- Mineral, metallurgy and materials engineering = least (mostly PG)
- Additionally, Civil, Electrical and Production are well represented at PG proportionally. Aeronautical and aerospace least well.



Regional enrolments

- Distribution is concentrated north of the Midlands
 - Home enrolments strong in Scotland
 - North is standout for overseas enrolments
 - Including Europe at postgraduate level
- Wales / NI has the least / smallest proportion of overseas
- Russell Group dominate postgrad engineering enrolments
 - Stronger overseas representation
 - In actual terms, the difference distribution between RG and non-RG is the international contingent
- Non-Russell Group dominate undergrad enrolments
 - Strong home market
- EU absent from London and Yorkshire (PG) completely?



Women engineering enrolments

- Recruiting from further afield increases female enrolments
 - Particularly if you're in the Russell Group...
 - (And enrolling postgraduates)
- Undergraduate engineering has a poorer female:male ratio
- Gender stereotypes permeate engineering enrolments
 - Over half of enrolments in Bioengineering, medical and biomedical engineering were female.
 - More women than average in Chemical, Mineral and Civil
 - Fewer women than average in Production, Mechanical and aeronautical
- Gender balance of FDs and DAs more aligned with first degree this year